

Date of Birth: 12/31/2010 ID: MA04040042 **Grade: 3**SAMPLE SCHOOL ONE NAME

SAMPLE DISTRICT NAME NEW JERSEY

GRADE 3 MATH SPRING 2023

# Mathematics Assessment Report, 2022–2023


This report shows whether FIRSTNAME met grade-level expectations and is on track for the next grade level. This assessment is just one measure of how well your student is performing academically. The results from this assessment should be used in combination with other indicators of achievement in drawing conclusions about your student's performance in mathematics.

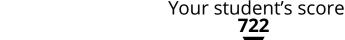
Visit the NJ Parent Portal at <u>nj-results.pearsonaccessnext.com</u> and use the following code to access your student's performance results online.

YBQcmVnWq3NG

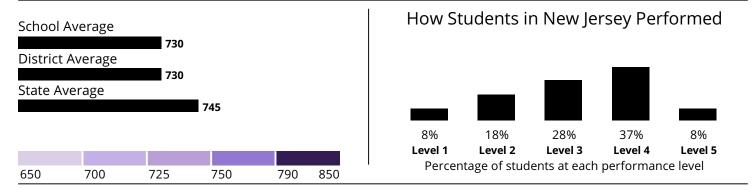
See side 2 of this report for specific information on your student's performance in mathematics.

## How Did FIRSTNAME Perform Overall?











### **MAJOR CONTENT**

Your student performed about the same as students who **did not yet meet or partially met expectations.** Students meet expectations by solving problems involving multiplication and division, area, measurement, and basic fraction understanding.



### **EXPRESSING MATHEMATICAL REASONING**

Your student performed about the same as students who **approached expectations**. Students meet expectations by creating and justifying logical mathematical solutions and analyzing and correcting the reasoning of others.



### **ADDITIONAL & SUPPORTING CONTENT**

Your student performed about the same as students who **met or exceeded expectations.** Students meet expectations by solving problems involving perimeter, place value, geometric shapes, and representations of data.



### **MODELING & APPLICATION**

Your student performed about the same as students who **did not yet meet or partially met expectations.** Students meet expectations by solving real-world problems, representing and solving problems with symbols, reasoning quantitatively, and strategically using appropriate tools.

### LEGEND

Your student performed about the same as students who:



Did Not Yet Meet or Partially Met Expectations



Approached Expectations



Met or Exceeded Expectations

What are the New Jersey ELA/Math assessments? The tests measure how well students have learned grade-level material in English language arts and mathematics. Students who meet or exceed expectations are likely on track for the next grade or course and, ultimately, for college and careers. The tests include questions that measure your student's fundamental skills and knowledge, and require students to think critically, solve problems, and support or explain their answers. The tests are one of several ways to help parents/legal guardians and teachers understand how well children are learning. The results also give your school and district important information to make instructional improvements.

### Learn more about the New Jersey ELA/Math assessments

To learn more about the content of the assessment and access released test questions, visit <a href="https://nj.mypearsonsupport.com/test-content/">https://nj.mypearsonsupport.com/test-content/</a>.

### Learn more about New Jersey's college- and career-ready standards



Date of Birth: 12/31/2009 ID: MA05040042 **Grade: 4** SAMPLE SCHOOL ONE NAME

SAMPLE DISTRICT NAME NEW JERSEY

GRADE 4 MATH SPRING 2023

# Mathematics Assessment Report, 2022–2023

This report shows whether FIRSTNAME met grade-level expectations and is on track for the next grade level. This assessment is just one measure of how well your student is performing academically. The results from this assessment should be used in combination with other indicators of achievement in drawing conclusions about your student's performance in mathematics.

Visit the NJ Parent Portal at <u>nj-results.pearsonaccessnext.com</u> and use the following code to access <u>your student's performance results online.</u>

CvsygrfHxpdL

See side 2 of this report for specific information on your student's performance in mathematics.

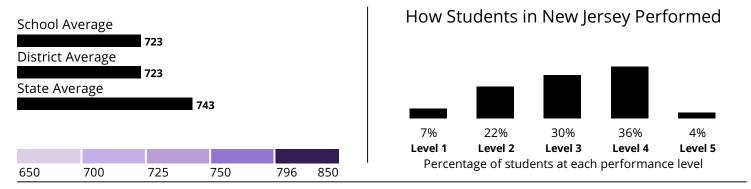
## How Did FIRSTNAME Perform Overall?







For additional information regarding your student's overall performance or the use of Not-Tested or Void codes, please see the Score Interpretation Guide at <a href="https://nj.mypearsonsupport.com">https://nj.mypearsonsupport.com</a>.



## Student Growth Percentile

Your student's score this year is the same as or better than 13 percent of New Jersey students who had a similar score to your student on the assessment in a previous year(s).

If your student took the assessment several times, under similar circumstances, your student would likely score within the range between the reported scale score plus or minus 6.1 points.



### **MAJOR CONTENT**

Your student performed about the same as students who did not yet meet or partially met expectations. Students meet expectations by solving problems involving addition, subtraction, multiplication and division, place value, fraction comparisons, and addition and subtraction of fractions with same denominators.



### **EXPRESSING MATHEMATICAL REASONING**

Your student performed about the same as students who **approached expectations**. Students meet expectations by creating and justifying logical mathematical solutions and analyzing and correcting the reasoning of others.



### **ADDITIONAL & SUPPORTING CONTENT**

Your student performed about the same as students who **met or exceeded expectations.** Students meet expectations by solving problems involving number and shape patterns, simple measurement conversions, angle measurements, geometric shapes classification, and representations of data.



### **MODELING & APPLICATION**

Your student performed about the same as students who **did not yet meet or partially met expectations.** Students meet expectations by solving real-world problems, representing and solving problems with symbols, reasoning quantitatively, and strategically using appropriate tools.

### LEGEND

Your student performed about the same as students who:



Did Not Yet Meet or Partially Met Expectations



Approached Expectations Met or Exceeded Expectations

What are the New Jersey ELA/Math assessments? The tests measure how well students have learned grade-level material in English language arts and mathematics. Students who meet or exceed expectations are likely on track for the next grade or course and, ultimately, for college and careers. The tests include questions that measure your student's fundamental skills and knowledge, and require students to think critically, solve problems, and support or explain their answers. The tests are one of several ways to help parents/legal guardians and teachers understand how well children are learning. The results also give your school and district important information to make instructional improvements.

### Learn more about the New Jersey ELA/Math assessments

To learn more about the content of the assessment and access released test questions, visit <a href="https://nj.mypearsonsupport.com/test-content/">https://nj.mypearsonsupport.com/test-content/</a>.

### Learn more about New Jersey's college- and career-ready standards



Date of Birth: 05/20/2008 ID: MA06040032 **Grade: 5**SAMPLE SCHOOL ONE NAME

SAMPLE DISTRICT NAME NEW JERSEY

GRADE 5 MATH SPRING 2023

# Mathematics Assessment Report, 2022–2023

This report shows whether FIRSTNAME met grade-level expectations and is on track for the next grade level. This assessment is just one measure of how well your student is performing academically. The results from this assessment should be used in combination with other indicators of achievement in drawing conclusions about your student's performance in mathematics.

Visit the NJ Parent Portal at <u>nj-results.pearsonaccessnext.com</u> and use the following code to access your student's performance results online.

BnR3pGYJrNx4

See side 2 of this report for specific information on your student's performance in mathematics.

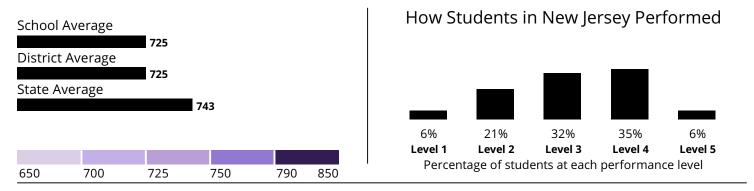
## How Did FIRSTNAME Perform Overall?



Your student's score **745** 



For additional information regarding your student's overall performance or the use of Not-Tested or Void codes, please see the Score Interpretation Guide at <a href="https://nj.mypearsonsupport.com">https://nj.mypearsonsupport.com</a>.



## Student Growth Percentile

Your student's score this year is the same as or better than 16 percent of New Jersey students who had a similar score to your student on the assessment in a previous year(s).

If your student took the assessment several times, under similar circumstances, your student would likely score within the range between the reported scale score plus or minus 2.4 points.



### **MAJOR CONTENT**

Your student performed about the same as students who did not yet meet or partially met expectations. Students meet expectations by solving problems involving volume of prisms, adding, subtracting, multiplying and dividing with multi-digit whole numbers, decimals, and fractions.



### **EXPRESSING MATHEMATICAL REASONING**

Your student performed about the same as students who **approached expectations**. Students meet expectations by creating and justifying logical mathematical solutions and analyzing and correcting the reasoning of others.



### **ADDITIONAL & SUPPORTING CONTENT**

Your student performed about the same as students who **met or exceeded expectations.** Students meet expectations by solving problems involving writing and interpreting numerical expressions, converting measurements, graphing points, classifying geometric shapes, and representing data.



### **MODELING & APPLICATION**

Your student performed about the same as students who **did not yet meet or partially met expectations.** Students meet expectations by solving real-world problems, representing and solving problems with symbols, reasoning quantitatively, and strategically using appropriate tools.

### LEGEND

Your student performed about the same as students who:



Did Not Yet Meet or Partially Met Expectations



Approached Expectations



Met or Exceeded Expectations

What are the New Jersey ELA/Math assessments? The tests measure how well students have learned grade-level material in English language arts and mathematics. Students who meet or exceed expectations are likely on track for the next grade or course and, ultimately, for college and careers. The tests include questions that measure your student's fundamental skills and knowledge, and require students to think critically, solve problems, and support or explain their answers. The tests are one of several ways to help parents/legal guardians and teachers understand how well children are learning. The results also give your school and district important information to make instructional improvements.

### Learn more about the New Jersey ELA/Math assessments

To learn more about the content of the assessment and access released test questions, visit <a href="https://nj.mypearsonsupport.com/test-content/">https://nj.mypearsonsupport.com/test-content/</a>.

### Learn more about New Jersey's college- and career-ready standards



Date of Birth: 05/20/2007 ID: MA07040032 **Grade: 6**SAMPLE SCHOOL ONE NAME
SAMPLE DISTRICT NAME

NEW JERSEY

GRADE 6 MATH SPRING 2023

# Mathematics Assessment Report, 2022–2023


This report shows whether FIRSTNAME met grade-level expectations and is on track for the next grade level. This assessment is just one measure of how well your student is performing academically. The results from this assessment should be used in combination with other indicators of achievement in drawing conclusions about your student's performance in mathematics.

Visit the NJ Parent Portal at <u>nj-results.pearsonaccessnext.com</u> and use the following code to access your student's performance results online.

DYPW6vVYVsng

See side 2 of this report for specific information on your student's performance in mathematics.

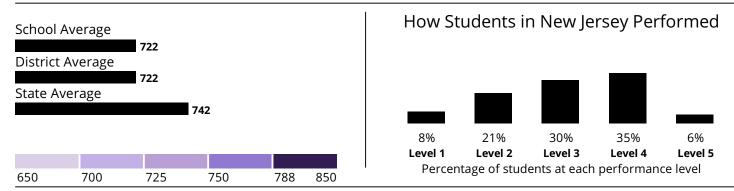
### How Did FIRSTNAME Perform Overall?



Your student's score **745** 



For additional information regarding your student's overall performance or the use of Not-Tested or Void codes, please see the Score Interpretation Guide at <a href="https://nj.mypearsonsupport.com">https://nj.mypearsonsupport.com</a>.



## Student Growth Percentile

Your student's score this year is the same as or better than 43 percent of New Jersey students who had a similar score to your student on the assessment in a previous year(s).

If your student took the assessment several times, under similar circumstances, your student would likely score within the range between the reported scale score plus or minus 2.4 points.



### **MAJOR CONTENT**

Your student performed about the same as students who **did not yet meet or partially met expectations.** Students meet expectations by solving problems involving ratios, rates, percentages, an understanding of negative numbers, graphing points and simple linear functions, linear expressions, and linear equations.



### **EXPRESSING MATHEMATICAL REASONING**

Your student performed about the same as students who **approached expectations**. Students meet expectations by creating and justifying logical mathematical solutions and analyzing and correcting the reasoning of others.



### **ADDITIONAL & SUPPORTING CONTENT**

Your student performed about the same as students who **met or exceeded expectations.** Students meet expectations by solving problems involving area, volume, and statistics.



### **MODELING & APPLICATION**

Your student performed about the same as students who **did not yet meet or partially met expectations.** Students meet expectations by solving real-world problems, representing and solving problems with symbols, reasoning quantitatively, and strategically using appropriate tools.

### **LEGEND**

Your student performed about the same as students who:



Did Not Yet Meet or Partially Met Expectations





Met or Exceeded Expectations

What are the New Jersey ELA/Math assessments? The tests measure how well students have learned grade-level material in English language arts and mathematics. Students who meet or exceed expectations are likely on track for the next grade or course and, ultimately, for college and careers. The tests include questions that measure your student's fundamental skills and knowledge, and require students to think critically, solve problems, and support or explain their answers. The tests are one of several ways to help parents/legal guardians and teachers understand how well children are learning. The results also give your school and district important information to make instructional improvements.

### Learn more about the New Jersey ELA/Math assessments

To learn more about the content of the assessment and access released test questions, visit <a href="https://nj.mypearsonsupport.com/test-content/">https://nj.mypearsonsupport.com/test-content/</a>.

### Learn more about New Jersey's college- and career-ready standards



Date of Birth: 12/31/2006 ID: MA08040042 **Grade: 7**SAMPLE SCHOOL ONE NAME

SAMPLE DISTRICT NAME

**NEW JERSEY** 

GRADE 7 MATH SPRING 2023

# Mathematics Assessment Report, 2022–2023

This report shows whether FIRSTNAME met grade-level expectations and is on track for the next grade level or course. This assessment is just one measure of how well your student is performing academically. The results from this assessment should be used in combination with other indicators of achievement in drawing conclusions about your student's performance in mathematics.

Visit the NJ Parent Portal at <u>nj-results.pearsonaccessnext.com</u> and use the following code to access your student's performance results online.

### NMk6mfZ46cxP

See side 2 of this report for specific information on your student's performance in mathematics.

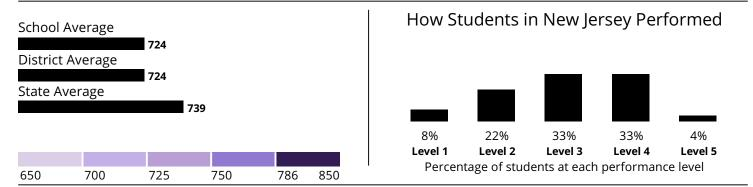
### How Did FIRSTNAME Perform Overall?



Your student's score



For additional information regarding your student's overall performance or the use of Not-Tested or Void codes, please see the Score Interpretation Guide at <a href="https://nj.mypearsonsupport.com">https://nj.mypearsonsupport.com</a>.



## Student Growth Percentile

Your student's score this year is the same as or better than 43 percent of New Jersey students who had a similar score to your student on the assessment in a previous year(s).

If your student took the assessment several times, under similar circumstances, your student would likely score within the range between the reported scale score plus or minus 6.1 points.



### **MAJOR CONTENT**

Your student performed about the same as students who **did not yet meet or partially met expectations.** Students meet expectations by solving problems involving proportional relationships, adding, subtracting, multiplying and dividing with rational numbers, and linear expressions, equations, and inequalities.



### **EXPRESSING MATHEMATICAL REASONING**

Your student performed about the same as students who **approached expectations**. Students meet expectations by creating and justifying logical mathematical solutions and analyzing and correcting the reasoning of others.



### **ADDITIONAL & SUPPORTING CONTENT**

Your student performed about the same as students who **met or exceeded expectations.** Students meet expectations by solving problems involving circumference, area, surface area, volume, statistics, and probability.



### **MODELING & APPLICATION**

Your student performed about the same as students who **did not yet meet or partially met expectations.** Students meet expectations by solving real-world problems, representing and solving problems with symbols, reasoning quantitatively, and strategically using appropriate tools.

### **LEGEND**

Your student performed about the same as students who:



Did Not Yet Meet or Partially Met Expectations





Met or Exceeded Expectations

What are the New Jersey ELA/Math assessments? The tests measure how well students have learned grade-level material in English language arts and mathematics. Students who meet or exceed expectations are likely on track for the next grade or course and, ultimately, for college and careers. The tests include questions that measure your student's fundamental skills and knowledge, and require students to think critically, solve problems, and support or explain their answers. The tests are one of several ways to help parents/legal guardians and teachers understand how well children are learning. The results also give your school and district important information to make instructional improvements.

### Learn more about the New Jersey ELA/Math assessments

To learn more about the content of the assessment and access released test questions, visit <a href="https://nj.mypearsonsupport.com/test-content/">https://nj.mypearsonsupport.com/test-content/</a>.

### Learn more about New Jersey's college- and career-ready standards

# STATE OF NEW JERSEY DEPARTMENT OF EDUCATION

FIRSTNAME M. LASTNAME

Date of Birth: 12/31/2005 ID: MA06040042 **Grade: 8**SAMPLE SCHOOL ONE NAME

SAMPLE DISTRICT NAME NEW JERSEY

GRADE 8 MATH SPRING 2023

# Mathematics Assessment Report, 2022–2023


This report shows whether FIRSTNAME met grade-level expectations and is on track for the next course. This assessment is just one measure of how well your student is performing academically. The results from this assessment should be used in combination with other indicators of achievement in drawing conclusions about your student's performance in mathematics.

Visit the NJ Parent Portal at <u>nj-results.pearsonaccessnext.com</u> and use the following code to access your student's performance results online.

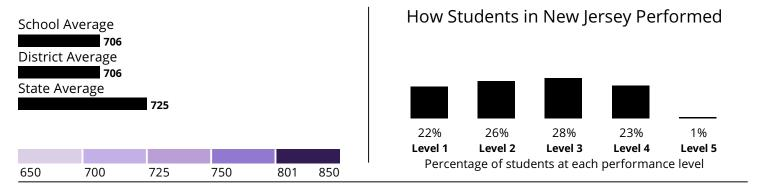
x8ZpHbGzDkwr

See side 2 of this report for specific information on your student's performance in mathematics.

## How Did FIRSTNAME Perform Overall?









### **MAJOR CONTENT**

Your student performed about the same as students who **did not yet meet or partially met expectations.** Students meet expectations by solving problems involving radicals, exponents, scientific notation, linear equations, systems of linear equations, linear and nonlinear functions, the Pythagorean Theorem, and transforming shapes on a coordinate plane.



### **EXPRESSING MATHEMATICAL REASONING**

Your student performed about the same as students who **approached expectations**. Students meet expectations by creating and justifying logical mathematical solutions and analyzing and correcting the reasoning of others.



### **ADDITIONAL & SUPPORTING CONTENT**

Your student performed about the same as students who **met or exceeded expectations.** Students meet expectations by solving problems involving irrational numbers, volume, and scatter plots.



### **MODELING & APPLICATION**

Your student performed about the same as students who **did not yet meet or partially met expectations.** Students meet expectations by solving real-world problems, representing and solving problems with symbols, reasoning quantitatively, and strategically using appropriate tools.

### LEGEND

Your student performed about the same as students who:



Did Not Yet Meet or Partially Met Expectations





Met or Exceeded Expectations

What are the New Jersey ELA/Math assessments? The tests measure how well students have learned grade-level material in English language arts and mathematics. Students who meet or exceed expectations are likely on track for the next grade or course and, ultimately, for college and careers. The tests include questions that measure your student's fundamental skills and knowledge, and require students to think critically, solve problems, and support or explain their answers. The tests are one of several ways to help parents/legal guardians and teachers understand how well children are learning. The results also give your school and district important information to make instructional improvements.

### Learn more about the New Jersey ELA/Math assessments

To learn more about the content of the assessment and access released test questions, visit <a href="https://nj.mypearsonsupport.com/test-content/">https://nj.mypearsonsupport.com/test-content/</a>.

### Learn more about New Jersey's college- and career-ready standards

### FIRSTNAME M. LASTNAME



Date of Birth: 05/20/2004 ID: MA03040032 **Grade: Other** 

SAMPLE SCHOOL ONE NAME

SAMPLE DISTRICT NAME

**NEW JERSEY** 

ALGEBRA I SPRING 2023

# Mathematics Assessment Report, 2022–2023

This report shows whether FIRSTNAME met course-level expectations and is on track to be college and career ready. This assessment is just one measure of how well your student is performing academically. The results from this assessment should be used in combination with other indicators of achievement in drawing conclusions about your student's performance in mathematics.

Visit the NJ Parent Portal at <u>nj-results.pearsonaccessnext.com</u> and use the following code to access your student's performance results online.

### tRHLx8ZmyyWR

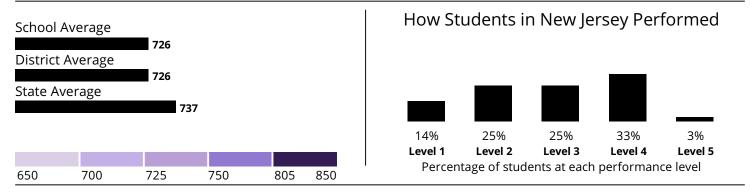
See side 2 of this report for specific information on your student's performance in mathematics.

## How Did FIRSTNAME Perform Overall?



# Your student's score **745**







### **MAJOR CONTENT**

Your student performed about the same as students who **did not yet meet or partially met expectations.** Students meet expectations by solving problems involving arithmetic operations on polynomials, linear, quadratic, and exponential equations, an understanding of functions, and interpreting algebraic expressions, functions, and linear models.



### **EXPRESSING MATHEMATICAL REASONING**

Your student performed about the same as students who **approached expectations**. Students meet expectations by creating and justifying logical mathematical solutions and analyzing and correcting the reasoning of others.



### **ADDITIONAL & SUPPORTING CONTENT**

Your student performed about the same as students who **met or exceeded expectations**. Students meet expectations by solving problems involving properties of rational and irrational numbers, writing algebraic expressions in equivalent forms, systems of equations, interpreting data, and linear, quadratic, and exponential models.



### **MODELING & APPLICATION**

Your student performed about the same as students who **did not yet meet or partially met expectations.** Students meet expectations by solving real-world problems, representing and solving problems with symbols, reasoning quantitatively, and strategically using appropriate tools.

### LEGEND

Your student performed about the same as students who:



Did Not Yet Meet or Partially Met Expectations



Approached Expectations Met or Exceeded
Expectations

What are the New Jersey ELA/Math assessments? The tests measure how well students have learned grade-level material in English language arts and mathematics. Students who meet or exceed expectations are likely on track for the next grade or course and, ultimately, for college and careers. The tests include questions that measure your student's fundamental skills and knowledge, and require students to think critically, solve problems, and support or explain their answers. The tests are one of several ways to help parents/legal guardians and teachers understand how well children are learning. The results also give your school and district important information to make instructional improvements.

### Learn more about the New Jersey ELA/Math assessments

To learn more about the content of the assessment and access released test questions, visit <a href="https://nj.mypearsonsupport.com/test-content/">https://nj.mypearsonsupport.com/test-content/</a>.

### Learn more about New Jersey's college- and career-ready standards

Date of Birth: 05/20/2003 ID: MA03040032 **Grade: 9** SAMPLE SCHOOL ONE NAME

SAMPLE DISTRICT NAME

**NEW JERSEY** 

ALGEBRA II SPRING 2023

# Mathematics Assessment Report, 2022–2023

This report shows whether FIRSTNAME met course-level expectations and is on track to be college and career ready. This assessment is just one measure of how well your student is performing academically. The results from this assessment should be used in combination with other indicators of achievement in drawing conclusions about your student's performance in mathematics.

Visit the NJ Parent Portal at <u>nj-results.pearsonaccessnext.com</u> and use the following code to access your student's performance results online.

### yzZ7ppDNW4mp

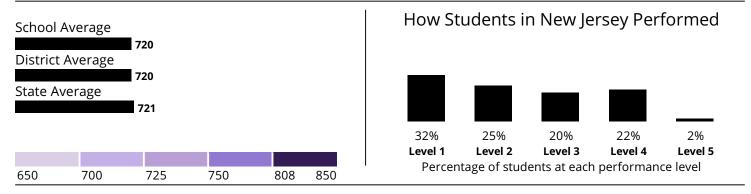
See side 2 of this report for specific information on your student's performance in mathematics.

### How Did FIRSTNAME Perform Overall?



Your student's score **745** 







### **MAJOR CONTENT**

Your student performed about the same as students who **did not yet meet or partially met expectations.** Students meet expectations by solving problems involving rational exponents, writing and interpreting algebraic expressions, rational and radical equations, graphs of functions, creating linear, quadratic, and exponential functions, and making inferences and justifying conclusions from data.



### **EXPRESSING MATHEMATICAL REASONING**

Your student performed about the same as students who **approached expectations**. Students meet expectations by creating and justifying logical mathematical solutions and analyzing and correcting the reasoning of others.



### **ADDITIONAL & SUPPORTING CONTENT**

Your student performed about the same as students who **met or exceeded expectations.** Students meet expectations by solving problems involving the complex number system, rational expressions and functions, systems of equations, trigonometric functions, interpreting data, and probability.



### **MODELING & APPLICATION**

Your student performed about the same as students who **did not yet meet or partially met expectations.** Students meet expectations by solving real-world problems, representing and solving problems with symbols, reasoning quantitatively, and strategically using appropriate tools.

### **LEGEND**

Your student performed about the same as students who:



Did Not Yet Meet or Partially Met Expectations





Met or Exceeded Expectations

What are the New Jersey ELA/Math assessments? The tests measure how well students have learned grade-level material in English language arts and mathematics. Students who meet or exceed expectations are likely on track for the next grade or course and, ultimately, for college and careers. The tests include questions that measure your student's fundamental skills and knowledge, and require students to think critically, solve problems, and support or explain their answers. The tests are one of several ways to help parents/legal guardians and teachers understand how well children are learning. The results also give your school and district important information to make instructional improvements.

### Learn more about the New Jersey ELA/Math assessments

To learn more about the content of the assessment and access released test questions, visit <a href="https://nj.mypearsonsupport.com/test-content/">https://nj.mypearsonsupport.com/test-content/</a>.

### Learn more about New Jersey's college- and career-ready standards



Date of Birth: 12/31/2002 ID: MA06040042 **Grade: 12** SAMPLE SCHOOL ONE NAME

SAMPLE DISTRICT NAME

**NEW JERSEY** 

GEOMETRY SPRING 2023

# Mathematics Assessment Report, 2022–2023

This report shows whether FIRSTNAME met course-level expectations and is on track to be college and career ready. This assessment is just one measure of how well your student is performing academically. The results from this assessment should be used in combination with other indicators of achievement in drawing conclusions about your student's performance in mathematics.

Visit the NJ Parent Portal at <u>nj-results.pearsonaccessnext.com</u> and use the following code to access your student's performance results online.

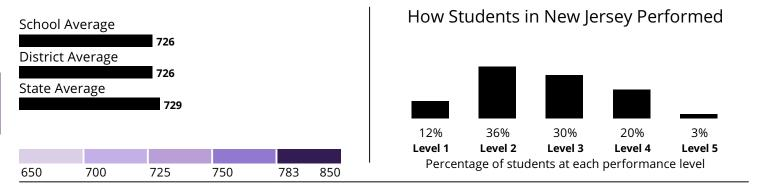
### BNZrYpRX23ZD

See side 2 of this report for specific information on your student's performance in mathematics.

## How Did FIRSTNAME Perform Overall?









### **MAJOR CONTENT**

Your student performed about the same as students who **did not yet meet or partially met expectations.** Students meet expectations by solving problems involving geometric proofs, transformations on shapes, right triangles, trigonometry, coordinate geometry, and applications of geometric concepts.



### **EXPRESSING MATHEMATICAL REASONING**

Your student performed about the same as students who **approached expectations**. Students meet expectations by creating and justifying logical mathematical solutions and analyzing and correcting the reasoning of others.



### **ADDITIONAL & SUPPORTING CONTENT**

Your student performed about the same as students who **met or exceeded expectations.** Students meet expectations by solving problems involving transforming shapes on a coordinate plane, geometric constructions, circles, and volume.



### **MODELING & APPLICATION**

Your student performed about the same as students who **did not yet meet or partially met expectations.** Students meet expectations by solving real-world problems, representing and solving problems with symbols, reasoning quantitatively, and strategically using appropriate tools.

### **LEGEND**

Your student performed about the same as students who:



Did Not Yet Meet or Partially Met Expectations





Met or Exceeded Expectations

What are the New Jersey ELA/Math assessments? The tests measure how well students have learned grade-level material in English language arts and mathematics. Students who meet or exceed expectations are likely on track for the next grade or course and, ultimately, for college and careers. The tests include questions that measure your student's fundamental skills and knowledge, and require students to think critically, solve problems, and support or explain their answers. The tests are one of several ways to help parents/legal guardians and teachers understand how well children are learning. The results also give your school and district important information to make instructional improvements.

### Learn more about the New Jersey ELA/Math assessments

To learn more about the content of the assessment and access released test questions, visit <a href="https://nj.mypearsonsupport.com/test-content/">https://nj.mypearsonsupport.com/test-content/</a>.

### Learn more about New Jersey's college- and career-ready standards